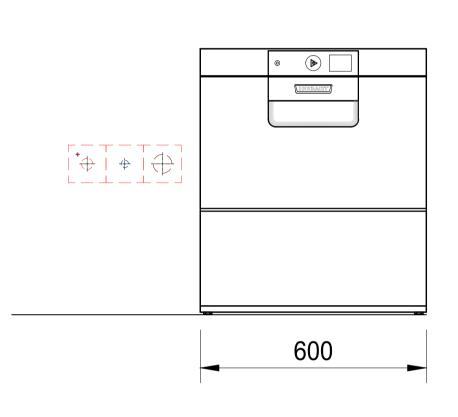
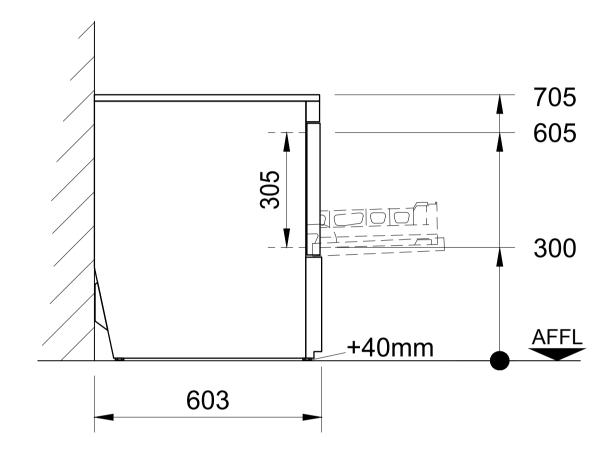
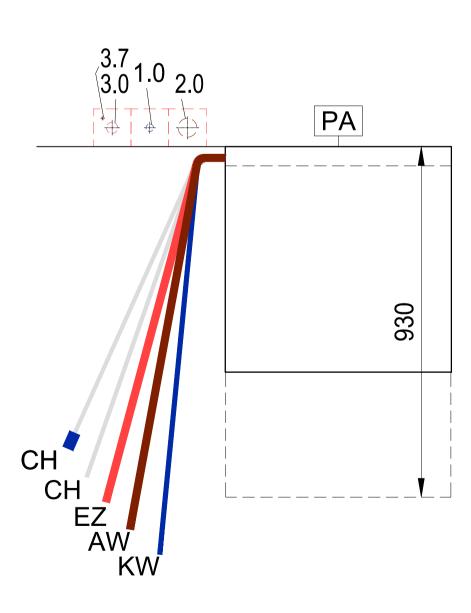
## HOBART

## GENERAL LEGEND

AW	= drain water	KW	= cold water	üOKFF	= above finished floor
Dat	= dataline	KWw	= cold water soft	SFB	= separate filling-boiler
EZ	<pre>= power line (supply)</pre>	LR	= conduit Ø	VEW	= demineralized water
FD	= floor opening	CNS	<pre>= stainless steel ( inox )</pre>	WD	= wall opening
HW-VL	= hot water flow	MK	= supply channel	WS	= wall slot
HW-RL	= hot water return	PA	= equipotential conductor	WW	= warm water
KB	= cored hole Ø	STL	= control line	WWw	= warm water soft











## GENERAL INFORMATION



<u>Connections</u>: The connection of the dishwasher to all services (e.g. electrical, water, drain, exhaust) must comply with all national and local codes of practice and must be carried out by qualified people.

Attention: If the dishwasher has a frequency inverter included and is connected after a RCD

(FI PROTECTIVE SWITCH), this must be AC/DC sensitive type B.

**Exhaust**: A frost-protection flap is recommended if the exhaust air from the machine is ducted directly outside. If an exhaust hood is installed on top of the dishwasher, an airgap of min. 150mm needs to be maintained.

<u>Ventilation:</u> The ventilation and exhaust for the room must be according VDI 2052. Radiated heat emissions should be considered.

**Dimensions:** Dimensions in the drawing are finished dimensions in Millimeters.

<u>Transport:</u> Minimum measurements of entry doors = outer largest dimension of machine height + 300mm; machine width + 400mm!

Shut-off valves: The isolating valves for rinse water, tank filling or demi-rinse are to be supplied by others.

Wash result: A streak free result is achievable with low mineral concentration of the rinse water only (see caption "water/conductivity). If necessary a de-mineralization system should be installed.

Floor drain: Splash floor drains should be installed for machine cleaning and for general cleaning purpose.

Machine-Type:		Glasswasher	Heating: Electrical				
Model:	PROFI GXC-11	Operation: front door					
Rack size:	500 x 500	Loading height: 305	Main-Switch: by others				
required supply (by others) (all installations according to local regulations) (technical feasibility must be checked on site)							

	required supply (by others) (all installations according to local regulations) (technical feasibility must be checked on site)								
Elect	Electrical Volta		Frequency	Structure	Fuse	Total Load			Location
3.7	PA	Equipotential							400mm AFFL
3.0	EZ	400 V	50 Hz	3-N-PE	3 x 16 A		6,8 kW		400mm AFFL
Wate	r	Consumption	Temp.	Hard	dness	Conductance	Dimension	Connection	Location
2.0	AW	Drain (	Siphon provided	provided by customer) / (max. drain height 750mm)				Drain pipe	400mm AFFL
1.0	KWw	2,0 I / Rack 10,6 I (Filling)	min. 10 °C max. 60°C	max. 3,76°e (0,5mmol/l) / 80µS/cm required water flow min. 5l/min			DN20	G ¾ male	400mm AFFL
	Water-Flow-Pressure provided by customer min. 0,5 bar / 7,3 psi - max. 10 bar / 145 psi (Installation in accordance to DIN 1988!)								
	P								

Water-Flow-Flessure provided by customer Tillin. 0,5 bar 77,5 psi - Tilax. To bar 7145 psi (Installation in accordance to bin 1988!)								
machine-side connentions and data								
	CH Supply hose for detergent 2500 mm CH Supply hose for rinse aid, (blue marking) 2500 mm							
	EZ Power cord 2000 mm AW Drain hose ID20 / O			D25	2000 mm	KWw Su	2000 mm	
Heat-Radiation of the machine (thermal output to the room)								
washware: 1,2 kW latent: 0,5 kW sensible: 0,6 kW								
-	-						-	-
Index	Änderungen / Ch	nanges					Datum / Date	Name

Das Urheberrecht an dieser Zeichnung verbleibt bei der HOBART GmbH.

Jede nicht von uns schriftlich genehmigte Benutzung, Vervielfältigung, Überlassung an Dritte ist strafbar und macht schadensersatzpflichtig.

This document contains proprietary and confidential data of HOBART GmbH. No disclosure, reproduction or use of any part there of may be made without written permission of HOBART GmbH.



HOBART GmbH Robert-Bosch-Straße17 77656 Offenburg, Germany Tel.: +49(0)781.600-0 Fax.: +49(0)781.600-2319 www.hobart.de

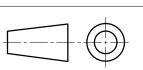
Datum / Date: XX	Project
Gezeichnet / Drawn by: XX	
Geprüft / Checked by:	
-	Magata

Projectmanager:

Maßstab / Scale: Order-No.:

1:20 @ A3

Zeichnungsnummer / Drawing-No.:



release 05.2018 DIN A3 (420x297) 18-01